

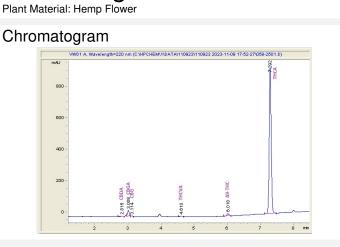
VIIA Hemp

Sample 627-110923-070

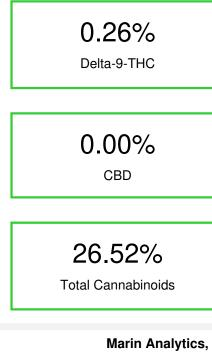
Sour Tangie

Batch/Lot # 23116-ST Sample Submitted: 11-09-2023; Report Date: 11-15-2023

Batch/Lot # 23116-ST



Cannabinoid Profile by HPLC



Cannabinoid	% wt	mg/g
CBDA	0.063	0.63
CBGA	0.928	9.28
CBG	0.087	0.87
THCVa	0.135	1.35
Delta-9-THC	0.261	2.61
THCA	25.05	250.49
Total Cannabinoids	26.52	265.2
Calculated Total THC	22.23	222.29
Calculated CBD Yield	0.06	0.55
Calculated Total THC = Delta-9-THC + 0.877 * THCA Calculated Maximum CBD Yield = CBD + 0.877 * CBDA		

CBDA CBGA

CBG

THCV

а 0.063 0.928 0.087 0.135 0.261 25.049

Delta-


9-THC

THCA

Cannabinoid Profile

Marin Analytics, LLC 250 Bel Marin Keys Blvd, Suite D4 Novato, CA 94949

833-321-TEST / info@marinanalytics.com



Mike Clemmons Lab Manager

This sample has been tested by Marin Analytics, LLC using valid testing methodologies and a quality system. Values reported relate only to the sample tested. Marin Analytics, LLC makes no claims as to the efficacy, safety, or other risks associated with any detected or non-detected levels of any compounds reported herein. This Certificate shall not be reproduced except in full without the written approval of Marin Analytics, LLC. Copyright 2023 Marin Analytics, LLC All Rights Reserved.

Sour Tangie